

# Greater Cleveland Regional Transit Authority Ridership Report – December 2021

## **Summary**

- The COVID-19 pandemic continued to affect ridership
- Average day type comparisons of December 2021 to December 2020 have been excluded from this report due to differences in holiday services provided. Total ridership by mode is a more relevant year-over-year comparison.
- System ridership in December 2021 was 1.3 million, representing 19% more riders than in December 2020



## Motorbus (MB)

Motorbus ridership in December 2021 was 21% higher than in December 2020



## Red Line (HR)

Red Line ridership in December 2021 was 14% higher than in December 2020



## **Light Rail (LR)**

Light Rail ridership in December 2021 was 13% higher than in December 2020



# HealthLine (RB)

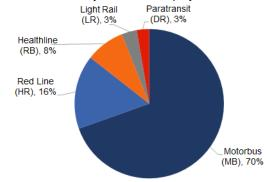
HealthLine ridership in December 2021 was 15% higher than in December 2020



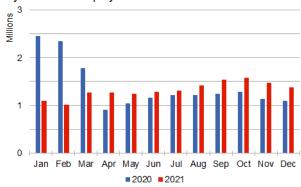
### Paratransit (DR)

Paratransit ridership in December 2021 was 33% higher than in December 2020

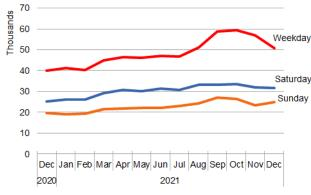
#### December 2021 System Ridership by Mode



#### System Ridership by Month



#### Avg. Ridership by Day Type (no Paratransit)



#### December Avg. Ridership by Day Type (no Paratransit)

