

# Greater Cleveland Regional Transit Authority Ridership Report – November 2021

## **Summary**

- The COVID-19 pandemic continued to affect ridership
- System ridership in November 2021 was 1.5 million, representing 31% more riders than in November 2020
  - Average fixed route weekday was 29% higher¹
  - o Average fixed route Saturday was 13% higher1
  - Average fixed route Sunday was 14% higher¹



# <u> Motorbus (MB)</u>

Motorbus ridership in November 2021 was 31% higher than in November 2020

- Average weekday was 30% higher¹
- Average Saturday was 7% higher¹
- Average Sunday was 9% higher¹



## **Red Line (HR)**

Red Line ridership in November 2021 was 37% higher than in November 2020

- Average weekday was 29% higher¹
- Average Saturday was 44% higher¹
- Average Sunday was 42% higher¹



#### Light Rail (LR)

Light Rail ridership in November 2021 was 22% higher than in November 2020

- Average weekday was 22% higher¹
- Average Saturday was 1% lower<sup>1</sup>
- Average Sunday was 5% higher¹



#### HealthLine (RB)

HealthLine ridership in November 2021 was 23% higher than in November 2020

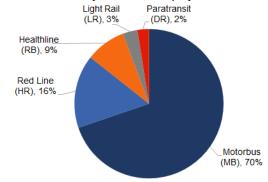
- Average weekday was 24% higher¹
- Average Saturday was 3% higher¹
- Average Sunday was 5% lower<sup>1</sup>



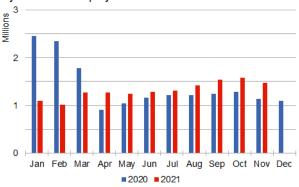
#### Paratransit (DR)

Paratransit ridership in November 2021 was 35% higher than in November 2020

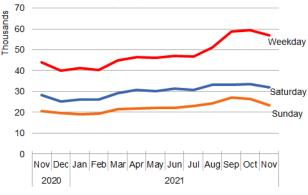
#### November 2021 System Ridership by Mode

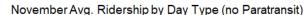


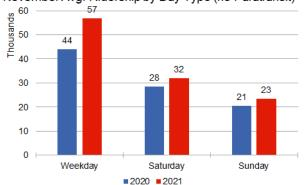
#### System Ridership by Month



#### Avg. Ridership by Day Type (no Paratransit)







<sup>1</sup> Average ridership by day type does not include atypical days as defined by the FTA for NTD ridership reporting